

## What's New?

#### **Use Tax**

If you owe \$600 or less in use tax for 2010, you may use Form IL-1040, Individual Income Tax Return, to report and pay your use tax rather than filing Form ST-44, Illinois Use Tax Return. See the Line 22 instructions for details.

Note If you owe more than \$600 in use tax, you must file Form ST-44.

### IL-1040 Due Date

The due date for filing your 2010 Form IL-1040 and paying any tax you owe is extended to April 18, 2011. We are following the Internal Revenue Service in extending the due date because of the Emancipation Day holiday being observed on April 15 in the District of Columbia.

#### Schedule M

Schedule M, Other Additions and Subtractions for Individuals, includes a new subtraction for unjust imprisonment compensation awarded by the Illinois Court of Claims.

#### Schedule 1299-C

- For tax years beginning on or after January 1, 2010, the Veterans Jobs Credit increased to 10 percent of qualified wages paid during the tax year to an employee who is a qualified veteran. The credit for wages paid to a particular veteran may not exceed \$1,200 for the tax year.
- Remaining Research and Development Credit may no longer be carried forward to tax years ending on or after January 1, 2011. This change will affect the Step 5 calculation of credit available to be carried forward. See the 1299-C instructions for details.
- The New Markets Credit was added to Schedule 1299-C. This credit is for qualified investments made between 2008 and 2012 in a community development entity. Credits are allowed on the second anniversary of the investment and the next four anniversaries. See the 1299-C instructions for details.

### **Credit Card Payment Options**

We added two new credit card vendors to give you more payment options. See Page 12 for details.

# **Table of Contents**

#### **Frequently Asked Questions**

	Who must file an Illinois tax return?	2 - 3
	Who is an Illinois resident?	3
	What is Illinois income?	3
	How may I file?	3
	When must I file?	3
	Should I round?	3
	Will I owe penalties and interest?	3 - 4
	What if I cannot pay?	4
	When must I file an amended return?	4
	What if I have household employees?	4
	What if I change my address?	4
	What if I am an injured spouse?	4
	What if I participated in a potentially abusive tax avoidance transaction?	4
	How do I file a decedent's return?	5
	What is my filing status?	5
	How do I pay use tax using Form IL-1040?	8 - 9
	How do I direct deposit my refund into my checking or savings account?	11
	What are my payment options?	12
	What must I attach to my return?	14
S	tep-by-Step Instructions	5 - 13
In	formation and Assistance	16

## Tips

- If you are married, you must include your spouse's Social Security number on your Form IL-1040, even if you are filing separately.
- If you are claiming a property tax credit, you must enter your property number on Schedule ICR, Illinois Credits.
- Don't forget to include any required attachments with your Form IL-1040. See Page 14 for details.
- Use our free WebFile program to get your refund faster. Visit **tax.illinois.gov** or see your tax professional.

#### Who must file an Illinois tax return?

#### If you were

- an Illinois resident, you must file Form IL-1040 if
  - you were required to file a federal income tax return, or
  - you were not required to file a federal income tax return, but your Illinois base income from Line 9 is greater than your Illinois exemption allowance.
- an Illinois resident who worked in Iowa, Kentucky, Michigan, or Wisconsin, you must file Form IL-1040 and include as Illinois income any compensation you received from an employer in these states. Compensation paid to Illinois residents working in these states is taxed by Illinois. Based on reciprocal agreements between Illinois and these states, these states do not tax the compensation of Illinois residents.

If your employer in any of these states withheld that state's tax from your compensation, you may file the correct form with that state to claim a refund. You may not use tax withheld by an employer for these states as a credit on your Illinois return.

- a retired Illinois resident who filed a federal return, you must file Form IL-1040. However, certain types of retirement income (*e.g.*, pension, Social Security, railroad retirement, governmental deferred compensation) may be subtracted from your Illinois income. For more information, see the instructions for Line 5 and Publication 120, Retirement Income.
- a part-year resident, you must file Form IL-1040 and Schedule NR, Nonresident and Part-Year Resident Computation of Illinois Tax, if
  - you earned income from any source while you were a resident,
  - you earned income from Illinois sources while you were not a resident, or
  - you want a refund of any Illinois Income Tax withheld.
- a nonresident, you must file Form IL-1040 and Schedule NR if
  - you earned enough taxable income from Illinois sources to have a tax liability (*i.e.*, your Illinois base income from Schedule NR, Step 5, Line 46, is greater than your Illinois exemption allowance on Schedule NR, Step 5, Line 50), or
  - you want a refund of any Illinois Income Tax withheld in error. You must attach a letter of explanation from your employer.

<u>Note</u> If you are a nonresident and your only income in Illinois is from one or more partnerships, S corporations, or trusts that either filed a Form IL-1023-C, Composite Income and Replacement Tax Return, on your behalf or withheld enough Illinois income tax to pay your liability, you are not required to file a Form IL-1040.

- an Iowa, Kentucky, Michigan, or Wisconsin resident who worked in Illinois, you must file Form IL-1040 and Schedule NR if
  - vou received income in Illinois from sources other than wages, salaries, tips, and commissions, or
  - you want a refund of any Illinois Income Tax withheld.

If you received wages, salaries, tips, and commissions from Illinois employers, you are not required to pay Illinois Income Tax on this income. This is based on reciprocal agreements between Illinois and these states.

The reciprocal agreements do not apply to any other income you might have received, such as Illinois lottery winnings.

- an Illinois resident who was claimed as a dependent on your parents' or another person's return, you must file Form IL-1040 if
  - your Illinois base income from Line 9 is greater than \$2,000, or

you want a refund of Illinois Income Tax withheld from your pay.

<u>Note</u> If your parent reported your interest and dividend income through U.S. Form 8814, Parent's Election to Report Child's Interest and Dividends, do not count that income in determining if you must file your own Form IL-1040.

- the surviving spouse or representative of a deceased taxpayer who was required to file in Illinois, you must file any return required of that taxpayer.
- **a student**, you are not exempt from tax nor are there special residency provisions for you. However, income, such as certain scholarships or fellowships, that is not taxable under federal income tax law, is also not taxed by Illinois.

## **General Information**

	<ul> <li>a nonresident alien, you must file Form IL-1040 if your income is taxed under federal income tax law. You must attach a completed copy of your U.S. 1040NR, U.S. Nonresident Alien Income Tax Return, or U.S. 1040NR-EZ, U.S. Income Tax Return for Certain Nonresident Aliens With No Dependents.</li> </ul>
	<ul> <li>Even if you are not required to file Form IL-1040, you must file to get a refund of</li> <li>Illinois Income Tax withheld from your pay,</li> <li>estimated tax payments you made, or</li> </ul>
	<ul> <li>withholding on income passed through to you by a partnership, S Corporation, or trust.</li> </ul>
Who is an Illinois resident?	You are an Illinois resident if you were domiciled in Illinois for the entire tax year. Your domicile is the place where you reside and the place where you intend to return after temporary absences. Temporary absences may include duty in the U.S. Armed Forces, residence in a foreign country, out-of-state residence as a student, or out-of-state residence during the winter or summer. If you are absent from Illinois for one year or more, we will presume you are a nonresident of Illinois.
	<u>Note</u> If you filed a joint federal return and one spouse is an Illinois resident while the other spouse is a nonresident or a part-year resident, you may file separate Illinois returns. If you file a joint Illinois return, you will both be taxed as residents.
What is Illinois	Your Illinois income includes the adjusted gross income (AGI) amount figured on your federal return, plus any additional income that must be added to your AGI. Some of your income may be subtracted when figuring your Illinois base income. For more information, see the Step-by-Step Instructions.
income?	You should follow the federal law concerning passive activity income and losses. You are not required to refigure your federal passive activity losses.
	Also, federal law will govern the taxation of income from community property sources in the case of spouses who are residents of different states and who file separate returns.
How may   file?	<ul> <li>File your individual income tax return electronically by using</li> <li>the internet,</li> <li>a tax professional, or</li> <li>tax preparation software.</li> </ul>
	Almost all taxpayers can file electronically. Visit our web site at <b>tax.illinois.gov</b> or see your tax professional. If you do not wish to file electronically, you may use the paper Form IL-1040.
When must I file?	Your Illinois filing period is the same as your federal filing period. We will assume that you are filing your Form IL-1040 for calendar year 2010 unless you indicate a different filing period in the space provided at the top of the return. The due date for calendar year filers is April 18, 2011.
	We grant an <b>automatic six-month extension</b> of time to file your return. If you receive a federal extension of more than six months, you are automatically allowed that extension for Illinois. These extensions <b>do not</b> grant you an extension of time to pay any tax you owe. If you determine that you will owe tax, you must file Form IL-505-I, Automatic Extension Payment for Individuals, to pay any tax you owe to avoid penalty and interest on tax not paid by April 18, 2011.
Should I round?	<ul> <li>You must round cents to whole dollars on Form IL-1040 and most schedules, as directed. To round you must</li> <li>drop amounts under 50 cents and</li> <li>increase amounts of 50 to 99 cents to the next dollar.</li> </ul>
	For example, \$1.49 becomes \$1 and \$2.50 becomes \$3.
	If you have to add two or more amounts to figure the amount to enter on a line, include cents when adding the amounts and round only the total.
Will I owe	You will owe
penalties	<ul> <li>a late-filing penalty if you do not file a return that we can process by the extended due date.</li> <li>a late-payment penalty for tax not paid by the original due date of the return.</li> </ul>
and interest?	<ul> <li>a late-payment penalty for underpayment of estimated tax if you were required to make estimated tax payments and failed to pay the required amount by the payment due dates.</li> </ul>
tax.illinois.gov	

	• a bad check penalty if your remittance is not honored by your financial institution.
	• a cost of collection fee if you do not pay the amount you owe within 30 days of the date printed on
	<ul> <li>any IDOR-2-BILL, Final Notice of Tax Due for Form IL-1040, Individual Income Tax Return, you receive.</li> <li>a frivolous return penalty if you file a return that does not contain information necessary to figure the</li> </ul>
	correct tax or shows a substantially incorrect tax, because you are taking a frivolous position or are trying
	<ul> <li>to delay or interfere with collection of the tax.</li> <li>interest on unpaid tax from the day after the original due date of your return through the date you pay the</li> </ul>
	tax.
	We will bill you for penalties and interest. For more information about penalties and interest, see
	Publication 103, Penalties and Interest for Illinois Taxes.
What if	If you cannot pay the tax you owe but you can complete your return on time, file your return by the due
I cannot pay?	date without the payment. This will prevent a late-filing penalty from being assessed. You will, however, owe a late-payment penalty <b>and interest</b> on any tax you owe after the original due date, even if you have an extension of time to file.
	You have the option to pay the amount you owe electronically by using our web site or by credit card. See the instructions for Line 38.
When must I file an	Do not file another Form IL-1040 to make changes to a previously filed Form IL-1040. You must file Form IL-1040-X, Amended Individual Income Tax Return, if
amended	<ul> <li>you discover that you made an error on your Illinois return after it was filed, or</li> </ul>
return?	• your federal return has been adjusted either by the Internal Revenue Service (IRS) or on a 1040X, Amended U.S. Individual Income Tax Return, you filed; the change affects your Illinois income, additions, subtractions, exemptions, or credits; and the change is final.
	Note If the federal change results in a refund, <b>do not</b> file Form IL-1040-X until you receive notification that your change has been accepted by the IRS.
	For more information, see Form IL-1040-X and instructions.
What if I have household employees?	Illinois does not allow you to use Form IL-1040 to pay your household employees' Illinois withholding. For more details on how to pay Illinois withholding for your employees, see the instructions for Form UI-WIT, Combined Return for Household Employers, and Publication 121, Illinois Income Tax Withholding for Household Employees.
What if I change my address?	If you change your address after you file, visit our web site or call us to tell us your new address and the date you moved.
What if I am an injured spouse?	If you are married and you filed a joint federal return with your spouse and you are an injured spouse ( <i>e.g.</i> , your spouse owes a liability, for which you are not responsible, to a government agency), you may elect to file separate Illinois returns using the "married filing separately" filing status. You may make this election up until the extended due date of your return, and once the election is made, it is irrevocable.
	Note If you file a joint Illinois return, we may take the entire refund to pay your spouse's liability.
What if I participated in a potentially abusive tax avoidance	If you participated in a reportable transaction, including a "listed transaction," during this tax year and were required to disclose that to the IRS, you are also required to disclose that information to Illinois. You must send us two copies of the form you used to disclose the transaction to the IRS. You must • attach one copy to your tax return, <b>and</b> • mail a second copy to the Illinois Department of Revenue, PO Bay 10020. Springfield Illinois 62704.0020
transaction?	P.O. Box 19029, Springfield, Illinois 62794-9029. <u>Note</u> Employee benefit plans and other subtractions allowed on Form IL-1040, Lines 5 through 7, are not reportable transactions. For more information, contact the IRS or your federal income tax professional.

# Step 1

## **Personal Information**

## Line A .

#### Social Security number

Write your Social Security number (SSN) and your spouse's SSN, even if you are married filing separate returns.

<u>Note</u> If you do not qualify for a SSN and were issued an Individual Taxpayer Identification Number (ITIN) by the IRS, write your ITIN.

## Line B \_

#### Name and address

Print your full name and address. If you are married and filing a joint return, print both names as they appear on your federal return. If you are married and filing separate returns, print your full name and your spouse's full name.

## Filing a decedent's return

When you are filing a joint return as a surviving spouse,

- print your name and your spouse's name on the appropriate lines.
- write "deceased" and the date of death above your spouse's name.
- sign your name in the area provided for your signature, and write "filing as surviving spouse" in place of the decedent's signature.

If you, as the surviving spouse, are due a refund, the refund will be issued directly to you.

When you are filing a return on behalf of a single deceased taxpayer,

- print the name of the taxpayer on the appropriate line.
- write "deceased" and the date of death above the decedent's name.
- write "in care of," and the executor's name and address.

A personal representative, such as an executor or administrator must sign and date the return. The representative's title and telephone number must be provided.

#### Attach

If a refund is due, attach Form IL-1310, Statement of Person Claiming Refund Due a Deceased Taxpayer.

#### Tip

#### Foreign addresses

Write your

- street address on the "Mailing address" line.
- apartment number, if applicable.
- city, province or state, and postal code on the "City, State, ZIP" lines in that order. Follow the country's practice for entering the postal code.
- country name on the "Foreign Nation" line. Do not abbreviate the country name.

#### Line C \_\_\_\_\_ Filing status

In general, you should use the same filing status as on your federal return. However,

• if you file a joint federal return and you are an injured spouse (*e.g.*, your spouse owes a liability, for which you are not responsible, to a government agency), you should file separate Illinois returns using the "married filing separately" filing status. In this case, each spouse must determine income and exemptions as if he or she had filed separate federal returns.

You may choose to file separately as an injured spouse only until the extended due date of the return, and once you choose a filing status the decision is irrevocable for the tax year.

<u>Note</u> If you choose to file a joint Illinois return, we may take the entire refund to pay your spouse's liability.

• if you file a joint federal return and one spouse is a full-year Illinois resident while the other is a part-year resident or a nonresident (*e.g.*, military personnel), you may choose to file "married filing separately." In this case, each spouse must determine income and exemptions as if he or she had filed separate federal returns.

If you choose to file a joint Illinois return, you must treat both your spouse and yourself as residents. This election is irrevocable for the tax year. You may be allowed a credit for income tax paid to another state on Schedule CR. For more information, see the Schedule CR instructions.

# Step 2 Income

### Line 1

#### Adjusted gross income

Write the adjusted gross income from your federal return. If you are not required to file a federal income tax return, use a federal 1040 as a worksheet to determine your adjusted gross income.



## Vet operating loss (NOL)

If you have a federal NOL this year, you may write a negative amount on Line 1. However, you must reduce that amount by any NOL that you carry back to prior years. If you deducted an NOL carryforward on your federal return for this year and some of that NOL remains available to carry forward to next year, the amount on Line 1 should be your federal adjusted gross income computed without deducting the NOL carryforward, minus the amount of "Modified Taxable Income" on Line 9 of the federal Worksheet for NOL Carryover found in Table 1 of IRS Publication 536, Net Operating Losses (NOLs) for Individuals, Estates, and Trusts.

## Line 2 \_\_\_\_\_

#### Federally tax-exempt income

Write the amount of federally tax-exempt interest and dividend income you received.

<u>Note</u> Your distributive share of federally tax-exempt interest and dividend income received from a partnership, S corporation, trust, or estate is added back on Schedule M, Line 2.

### Line 3 \_

#### Other additions to income

Complete Schedule M if you have any of the following items:

- your child's federally tax-exempt interest and dividend income from U.S. Form 8814
- a distributive share of additions received from a partnership, S corporation, trust, or estate
- Lloyds plan of operations loss, if that loss was reported on your behalf on Form IL-1023-C, and included in your federal adjusted gross income

- earnings distributed to you from some non-Illinois IRC Section 529 college savings and tuition programs if these earnings are not included in your adjusted gross income, Line 1
- an addition amount calculated on Form IL-4562, Special Depreciation
- business expense recapture (nonresidents only)
- recapture of deductions for contributions to Illinois college savings plans transferred to an out-of-state plan
- credit received on Schedule 1299-C for student-assistance contributions made as an employer on behalf of your employees
- deductions claimed in prior years for college savings plan contributions if you made a nonqualified withdrawal this tax year
- any other amounts that you are required to add to your federal adjusted gross income

For more information, see the Schedule M instructions.

Ettach Schedule M and any required supporting documents.

# Step 3 Base Income

### Line 5 \_

# Federally taxed Social Security benefits and certain retirement plans

You may subtract most retirement income if it is included in Form IL-1040, Line 1. This includes income from

- qualified employee benefit plans (including railroad retirement and 401(K) plans) reported on U.S. 1040, U.S. Individual Income Tax Return, Line 16b, or U.S. 1040A, U.S. Individual Income Tax Return, Line 12b.
- Individual Retirement Accounts or self-employed retirement plans reported on U.S. 1040, Line 15b, or U.S. 1040A, Line 11b.
- Social Security and railroad retirement benefits reported on U.S. 1040, Line 20b, or U.S. 1040A, Line 14b.
- government retirement and government disability plans and group term life insurance premiums paid by a qualified retirement plan reported as wages on your U.S. 1040 or 1040A, Line 7.
- state or local government deferred compensation plans reported on U.S. 1040, Line 7 or 16b, or U.S. 1040A, Line 7 or 12b.
- capital gains on employer securities reported on U.S. 1040, Line 13.
- retirement payments to retired partners reported on U.S. 1040, Line 17.

For more information, see Publication 120.

U.S. Form 1040 or 1040A, Page 1 and any W-2 and 1099 forms. If your retirement income is not reported on your U.S. 1040, Line 15b, 16b, 20b or U.S. 1040A, Lines 11b, 12b, and 14b or shown on your W-2 and 1099 forms, see Publication 120 for a list of any additional required attachments.

## Line 6 \_\_\_\_\_

#### Illinois Income Tax refund

Write the total amount of any **Illinois** Income Tax overpayment (including any amount that was credited to another tax liability) reported as income on your 2010 U.S. 1040, Line 10. Do not include other states' refunds on this line.

<u>Note</u> If you filed a U.S. 1040A or U.S. 1040EZ, Income Tax Return for Single and Joint Filers With No Dependents, you may not take this subtraction.

## Line 7 \_\_\_\_\_

#### Other subtractions to income

You may be entitled to subtract other items from your income. See the instructions for Schedule M to see if you are eligible for other subtractions.

Attach Schedule M and any required supporting documents.

### Line 9 \_\_\_\_\_

#### Base income

This line may not be less than zero. If the result is a negative number, write "zero."

# Step 4 Exemptions

### Line 10 .

#### Illinois exemption allowance

Line 10a

If you filed

- U.S. Form 1040 or 1040A, your number of exemptions is found in box 6d of your federal return.
- U.S. Form 1040EZ, your number of exemptions is
  - o if you are single and you checked the "You" box on Line 5 of your federal return, or if you are married filing jointly and you checked both the "You" and "Spouse" boxes on Line 5 of your federal return.
  - I if you are single and did not check the "You" box on Line 5 of your federal return, or if you are married filing jointly and you checked only one box (either "You" or "Spouse") on Line 5 of your federal return.
  - 2 if you are married filing jointly and did not check either box on Line 5 of your federal return.

<u>Note</u> If you did not file a federal return, use the U.S. 1040 as a worksheet, and write the number of exemptions you would have claimed if you had filed one.

**Net Income** 

This line may not be less than zero. If the result is a negative

Illinois residents only - Net income

#### Line 10b

If someone else claimed you as a dependent and your Illinois base income (Form IL-1040, Line 9, or Schedule NR, Line 46) is

- \$2,000 or less, your number of exemptions is 1.
- greater than \$2,000, your number of exemptions is **0**.

<u>Note</u> If your Illinois base income is \$4,000 or less, you are married filing jointly, and both of you can be claimed as dependents on someone else's return, your number of exemptions is **2**.

#### Line 10c

If you (or your spouse if married filing jointly) were 65 or older, check the appropriate box(es). Your number of exemptions is equal to the number of boxes checked.

#### Line 10d

If you (or your spouse if married filing jointly) were legally blind, check the appropriate box(es). Your number of exemptions is equal to the number of boxes checked.

#### Line 12 \_

# Nonresidents and part-year residents only – Residency and Illinois income

First, check the box to identify whether you were a nonresident or a part-year resident of Illinois during 2010.

Next, complete Schedule NR. Write the amount from Schedule NR, Line 46, on Line 12. **This line may not be less than zero.** 

Attach Schedule NR.



Step 5

number, write "zero."

Line 11

#### Line 13

#### Tax amount

Illinois residents: Follow the instructions on the form. Nonresidents and part-year residents only: Write your tax before recapture of investment credits from Schedule NR, Line 52. This line may not be less than zero.

**Attach** 

Schedule NR.

### Line 14 \_\_\_\_\_

#### Recapture of investment tax credits

If you claimed an investment credit in a previous year, and the property considered in the computation of that investment credit was disqualified within 48 months after being placed in service, you must complete Schedule 4255, Recapture of Investment Tax Credits, and write the recapture amount on this line.

Attach Schedule 4255.

tax.illinois.gov

# Step 7

# Tax After Nonrefundable Credits and Use Tax

## Line 17 \_

# Credit for tax paid to other states – Illinois residents and part-year residents only

If you were taxed by another state on income you received while you were an Illinois resident, you may be entitled to this credit. See the Schedule CR instructions and Publication 111, Illinois Schedule CR for Individuals, to see if you are eligible to take this credit.

Attach Schedule CR.

## Line 18 \_

#### Property tax and K-12 education expense credit

You may be entitled to credit for property tax and K-12 education expenses you paid. See the instructions for Schedule ICR to see if you are eligible for these credits.

Attach Schedule ICR and any required supporting documents.

## Line 19 \_

#### Credit from Schedule 1299-C

See the instructions for Schedule 1299-C to determine if you are eligible for these credits.

**Attach** 

Schedule 1299-C and any required supporting documents.

## Line 20 \_

#### Total nonrefundable payments and credits

Add Lines 17, 18, and 19, and write the total on Line 20.



IL-1040, Line 17 + Line 18 + Line 19 cannot be greater than Line 16.

## Line 22 \_\_\_\_\_

#### Illinois Use Tax

If you owe \$600 or less in use tax for 2010, you may use Form IL-1040 to report and pay your use tax. Use the Use Tax (UT) Worksheet or Use Tax (UT) Table and write the result on Line 22. You **must** make an entry on Line 22 (write zero if you are not paying use tax on Form IL-1040).

Note If you owe more than \$600 in use tax,

- you must file Form ST-44, Illinois Use Tax Return, and
- if you do not file Form ST-44, we will determine that you did not file a use tax return.

#### What is Illinois Use Tax?

Illinois Use Tax is a sales tax that you, as the purchaser, owe on items that you buy for use in Illinois. If the seller does not collect this tax, you must pay the tax to the Illinois Department of Revenue (IDOR). The most common purchases on which the seller does not collect Illinois Use Tax are those made via the internet, from a mail order catalog, or made when traveling outside Illinois.

#### When must I pay Illinois Use Tax to IDOR?

You must pay Illinois Use Tax to IDOR if

- the items you bought are taxable in Illinois,
- you used or consumed these items in Illinois, and
- when you purchased the items you either
  - did not pay any sales tax to the seller, or
  - paid sales tax at less than Illinois' Use Tax rates of 6.25 percent for general merchandise and 1 percent for food and drugs.

For example, if you purchased

- a computer over the internet for use in Illinois and paid no sales tax, you owe 6.25 percent Illinois Use Tax.
- jewelry while vacationing in Georgia upon which you paid 4 percent sales tax and which you brought back to Illinois, you will owe Illinois Use Tax on the 2.25 percent difference in tax rates.
- cheese by mail order from a company in Wisconsin and paid no sales tax, you owe 1 percent Illinois Use Tax.

#### How do I determine the Illinois Use Tax I owe?

To determine the Illinois Use Tax you owe, check your records to see if you were charged tax on internet, mail order, or other out-of-state purchases and use the Use Tax (UT) Worksheet to calculate your tax. If your records are incomplete and you had

major purchases, add the actual cost of

- major purchases, add the actual cost of your major purchases to the estimated cost of any other purchases you made during the year. Enter the total on Lines 1a or 2a of the UT Worksheet to calculate the use tax you owe.
- no major purchases, use the UT Table to help you estimate the use tax you owe.

Enter the Illinois Use Tax from the UT Worksheet or UT Table on Form IL-1040, Line 22.

<u>Note</u> If we find that you owe additional tax, we may assess the additional tax plus applicable penalties and interest. We conduct routine audits based on information received from third parties, including the U.S. Customs Service and other states.

Use Tax	(UT) Tab	le
---------	----------	----

If you had no major purchases and you do not have receipts to figure your purchases, use this table to estimate your annual Illinois Use Tax liability.

AGI (from IL-1040, Line 1)	<u>Use Tax</u>
\$0 - \$10,000	\$3
\$10,001 - \$20,000	\$9
\$20,001 - \$30,000	\$15
\$30,001 - \$40,000	\$21
\$40,001 - \$50,000	\$27
\$50,001 - \$75,000	\$38
\$75,001 - \$100,000	\$52
Above \$100,000	Multiply AGI by
l	0.06% (0.0006)

#### Note Illinois Use Tax Amnesty Program

If you owe Illinois Use Tax for the period from July 1, 2004, through December 31, 2010, you may file and pay it without penalty. To do this, you must complete Form ST-44, write "Amnesty" on the top of the form, and mail it to us with your payment between January 1 and October 15, 2011.

# Use Tax (UT) Worksheet

Complete this worksheet to report and pay your use tax on Form IL-1040. If your annual use tax liability is over \$600, you must file and pay your use tax with Form ST-44.

## Note Do not include any

- items for which you paid sales tax in another state (but not in another country) of
  - 6.25% or more on Line 1a and
  - 1% or more on Line 2a.
- sales tax you paid in another state, on Line 4, for items not included in Lines 1a or 2a.

1a	Write the total cost of general merchandise you purchased to use in Illinois on which you did not pay the required amount of Illinois Use Tax.	1a _	.0	<u>)0</u>	
1b	Multiply Line 1a by 6.25% (.0625). Round the result to whole dollars.			1b	.00
2a	Write the total cost of qualifying food, non-prescription drugs, and medical appliances you purchased to use in Illinois on which you did not pay the required amount of Illinois Use Tax.	2a	.0	00	
2b	Multiply Line 2a by 1% (.01). Round the result to whole dollars.			 2b	.00
				3	.00
	Add Lines 1b and 2b. This is your use tax on purchases.		<b>、</b>	3	.00
4	Write the amount of sales tax you paid in another state (not in another on the items included on Lines 1a and 2a.	country	/)	4	.00
5	Subtract Line 4 from Line 3. Write the result here and on Form IL-104	40, Lin	<b>e 22</b> (if the		
	result is less than zero, write zero).		→	5	.00
No	e Be sure to keep this worksheet with your income tax records. You	ou mus	st send us this infor	matio	n if we request it.

# Step 8

## Payments and Refundable Credit

## Line 24

#### Illinois Income Tax withheld

Write the total Illinois Income Tax withheld in 2010 as shown on your W-2, Wage and Tax Statement, forms. This amount is generally found on your W-2 forms in Box 17, state income tax. Also include any Illinois Income Tax withheld as shown on your Form 1099-R, Distributions From Pensions, Annuities, Retirement or Profit-Sharing Plans, IRAs, Insurance Contracts, *etc.*, Form 1099-G, Certain Government Payments, and Form W-2G, Certain Gambling Winnings.

a copy of each W-2, 1099-R, 1099-G, and W-2G form.

## Line 25 \_\_\_\_\_

#### Estimated income tax payments

Write the total of any payments you made with

- Form IL-1040-ES, Estimated Income Tax Payments for Individuals;
- Form IL-505-I; and
- any overpayment applied to your 2010 estimated tax from Line 35 of your 2009 return.

<u>Note</u> If you expect your yearly tax liability to be greater than \$500 after subtracting your withholding and credits, you may be required to

make estimated income tax payments. For more information, see Line 31 and the instructions for Form IL-2210, Computation of Penalties for Individuals.

## Line 26 \_\_\_\_

#### Pass-through entity tax payments

Write the total of any pass-through entity tax payments (income tax paid) made on your behalf by a partnership, S corporation, or trust and shown on Schedule K-1-P, Partner's or Shareholder's Share of Income, Deductions, Credit, and Recapture, or K-1-T, Beneficiary's Share of Income and Deductions, for this tax year.

<u>Note</u> If you have income from a partnership or S corporation and you were included on a Form IL-1023-C, you may enter your share of taxes paid on your behalf on Line 26.

Attach Schedule K-1-P or K-1-T.

## Line 27 \_

#### Earned Income Credit

If you qualified for a federal Earned Income Credit (EIC), you also qualify for the Illinois Earned Income Credit.

Complete Schedule ICR to determine the amount of your credit.

Attach Schedule ICR.

## Line 28 \_\_\_\_

#### Total payments and refundable credit

Add Lines 24, 25, 26, and 27, and write the total on Line 28.



### Line 31

# Late-payment penalty for underpayment of estimated tax If you

- have a tax liability greater than \$500 after subtracting your withholding, pass-through entity tax payments, and credits, or
- were required to make estimated tax payments and failed to pay the required amount by the payment due dates, you may owe a late-payment penalty for underpayment of estimated tax. See Form IL-2210 for details.

<u>Note</u> If you owe this penalty, you should consider increasing your withholding or the amount of your estimated tax payments. For more information, see the instructions for Form IL-1040-ES and Form IL-W-4, Employee's Illinois Withholding Allowance Certificate.

# Tip

#### $^{igcup}$ Let us figure your penalty and bill you

Figuring your own penalty can be difficult. We encourage you to file your Form IL-1040 and pay the tax you owe without including any penalty. If you owe this penalty, we will figure the amount and bill you.

Note If you annualized your income, you must complete Form IL-2210.

# Line 31a \_\_\_\_\_

Check the box on Line 31a, if at least two-thirds of your total federal gross income came from farming. Total federal gross income includes your spouse's income if your filing status is "married filing jointly."

## **Fip** Federal gross income from farming

"Federal gross income from farming" is the amount of income you received from your participation in the production of crops, fruits, fish, livestock (used for draft, breeding, or dairy purposes), or other agricultural products. This includes income from the operation of a stock, dairy, poultry, fruit, or truck farm, plantation, ranch, nursery, range, or orchard – regardless of whether the operation is organized as a sole proprietorship, a partnership, an S corporation, or a trust. "Federal gross income from farming" also includes a share of crops produced in exchange for the use of the land.

"Federal gross income from farming" does not include payments from the sale of farm land and farm equipment, nor does it include income received by a custom grain harvester who performs grain harvesting and hauling services on farms he or she does not own, rent, or lease. It also does not include the wages of a farm employee or cash rent.

### Line 31b \_\_\_\_\_

#### Nursing home residents

Check the box on Line 31b, if you or your spouse are 65 years of age or older and permanently living in a nursing home.

Note If you are 65 years of age or older and you permanently live in a nursing home or if at least two-thirds of your federal gross income is from farming, you are not required to make estimated tax payments and are not subject to a late-payment penalty for underpayment of estimated tax.

## Line 31c \_\_\_\_\_

#### Annualized income

Check the box on Line 31c, if you annualized your income on Form IL-2210. Attach

Form IL-2210.

## Line 32 \_\_\_\_\_



#### **Donations**

You may contribute to one or more charitable contribution funds. Contributions to the funds may be in any amount of \$1 or more and will decrease your refund or increase your balance due. You cannot change your contributions to these funds on an amended return.

Attach Schedule G, Voluntary Charitable Donations.

#### Step 1 Refund or Amount You Owe

#### Line 34 Refund

We will not refund any amount less than \$1. We will also reduce any refund by the amount of any outstanding tax, penalties, and interest you owe and by amounts you owe to other agencies or governments, if those debts have been certified to us.

## Line 36 \_

#### Direct deposit your refund

If you use direct deposit, you will get your refund faster.

#### Direct deposit into checking or savings

If you choose to deposit your refund directly into your checking or savings account, you must

- enter your routing number on Line 36.
  - For a checking account, your routing number must be nine digits and the first two digits must be 01 through 12 or 21 through 32.

The sample check on the next page has an example of a routing number.

- For a savings account, you must contact your financial institution for your routing number.
- check the appropriate box on Line 36 to indicate that you want your refund deposited into your checking or savings account.
- enter your account number on Line 36.
  - For a checking account, your account number may be up to 17 digits.

The sample check on the next page has an example of an account number.

For a savings account, you must contact your financial institution for your account number.

Do not take your account and routing numbers from your checking or savings account deposit slip or include your check number. Include hyphens, but omit spaces and special symbols. You may have unused boxes.

Note Some financial institutions may not allow a refund to be deposited into an account if the names on the account are not the same names that appear on the refund. If your financial institution does not honor your request for direct deposit, we will send you a check instead.

Note We do not support international ACH transactions. We will only deposit refunds into accounts located within the United States. If your financial institution is located outside the United States, we will send you a check instead of depositing your refund into your account.

# **I** Ip

#### Direct deposit into "Bright Start" or "Bright Directions"

If you choose to deposit your refund into your "Bright Start" or "Bright Directions" College Savings Pool account, follow the instructions below.

For "Bright Start" you must,

- enter "101000695" as the routing number on Line 36.
- check the "Savings" box.
- enter "1111514" plus your ten digit "Bright Start" account number.

For "Bright Directions" you must,

- enter "104910795" as the routing number on Line 36.
- check the "Savings" box.
- enter "529" plus your nine digit "Bright Directions" account number.

## Line 37 \_\_\_\_\_

#### Overpayment applied to next year

We will reduce any credit to your 2011 estimated tax by the amount of any outstanding tax, penalties, and interest you owe. If your credit is reduced, you may owe a late-payment penalty for underpayment of estimated tax for the following year. For more information, see Form IL-1040-ES.

<u>Note</u> You may elect to apply some or all of your overpayment toward your 2011 estimated tax only on a 2010 return filed by the extended due date (October 15, 2011, for calendar year filers).

## Line 38 \_

#### Amount you owe

If Line 38 is less than \$1, you do not have to pay, but you still must file your tax return.

Your tax payment is due on or before April 18, 2011.

## Tip

## Payment options

You may pay by

- WebPay. To have your payment electronically taken from your checking or savings account
  - visit our web site at tax.illinois.gov, or
  - ask your tax professional.

You need the same information that is required for direct deposit (see the instructions for Line 36) plus your IL-PIN (Illinois Personal Identification Number).

**Warning:** Many credit unions will not allow an electronic debit from a savings account. Please check with your financial institution.

<u>Note</u> We do not support international ACH transactions. We will only debit your account if your financial institution is located within the United States. If your financial institution is located outside the United States, you must choose another payment option.

> credit card. Use your MasterCard, Discover, American Express, or Visa. The credit card service provider will assess a convenience fee. Have your credit card ready and visit our web site or call one of the following:

• Official Payments Corporation at 1 800 2PAYTAX (1 800 272-9829). You will need a Jurisdiction Code, which is 2300.

- Value Payments Systems at 1 888 9-PAY-ILS (1 888 972-9457).
- (1000 972 9407).
- **FIS** at 1 877 57-TAXES (1 877 578-2937).

 check or money order. Make the check or money order payable to "Illinois Department of Revenue" (not IRS). Write the taxpayer's Social Security number, the spouse's Social Security number if filing jointly, and the tax year in the lower left corner of the payment.

Payments must be U.S. negotiable currency, expressed in U.S. dollars, and drawn on a U.S. bank.



<sup>\*</sup> Staple your check or money order to the front of your paper Form IL-1040.

# Tip

#### Late filing or late payment

If you do not file or pay your tax on time, you may owe penalties and interest. We will send you a bill. If you prefer to figure the penalties yourself, complete Form IL-2210.

Dylan Taxpayer Jenna Taxpayer 1040 Square Lincoln Land, IL		8	Date	9876
PAY TO THE ORDER OF	Saun		s	DOLLARS
The Land Bank Land IL 12345	Routing number Account number		hot include heck number	
Memo	(9101112131415 <sup>1</sup> ) 9876			

#### Sample check for Line 36, direct deposit and Line 38, WebPay

# Step 12 Sign and Date

You, and your spouse if filing jointly, must sign and date your return. If you are filing for a minor as a parent or guardian, you must sign and date the return.

If you do not sign your return

- it will not be considered filed and you may be subject to a nonfiler penalty.
- and three years have passed since the extended due date of • that return, any overpayment will be forfeited.
- Attach Staple all required copies of forms and schedules, powers of attorney, and letters of estate or office to the tax return.

# Tip Mailing your income tax return

If **no payment** is enclosed, mail your return to:

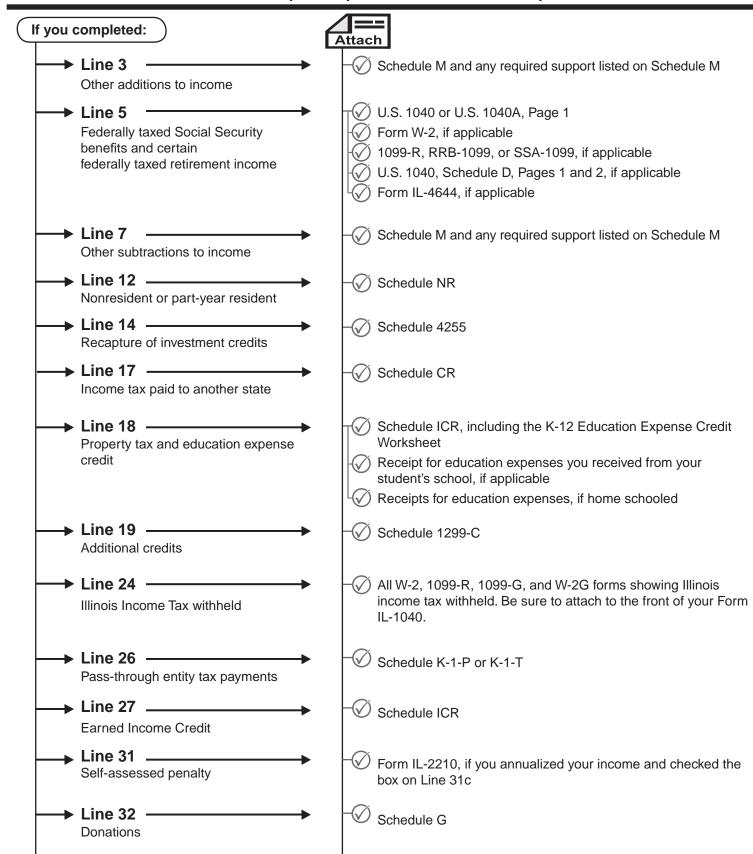
ILLINOIS DEPARTMENT OF REVENUE SPRINGFIELD IL 62719-0001

If a payment is enclosed, mail your return to:

ILLINOIS DEPARTMENT OF REVENUE SPRINGFIELD IL 62726-0001

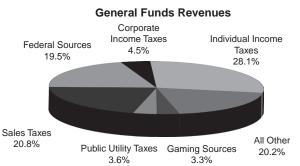


- Attach supporting documents to your return.
- If you have an entry on any of the lines identified below and do not attach the required supporting documents to your return, your entry will be disallowed, and any refund you are entitled to will be delayed.





# Daniel W. Hynes, Comptroller State Budget Report

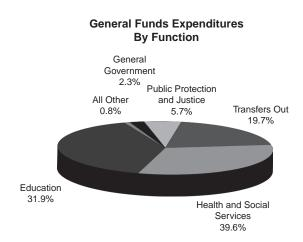


## Where the Fiscal Year 2010 Dollar Came From

General Funds revenues totaled \$30.329 billion in fiscal year 2010. The largest source of revenue to the General Funds was the personal income tax with receipts of \$8.511 billion accounting for 28.1% of the total. Sales taxes were the second largest source of revenue with \$6.308 billion or 20.8% of the total. Other major sources included federal revenues of \$5.920 billion (19.5%), corporate income taxes of \$1.360 billion (4.5%), gaming sources of \$1.008 billion (3.3%), and public utility taxes of \$1.089 billion (3.6%). All other sources of revenue, including cigarette, liquor, insurance, inheritance, short-term borrowing, and other miscellaneous sources totaled \$6.133 billion for fiscal year 2010 and accounted for 20.2%.

## How the Fiscal Year 2010 Dollar Was Spent

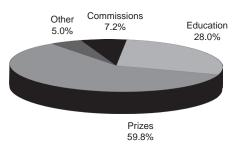
Expenditures from the General Funds totaled \$32.717 billion in fiscal year 2010, \$2.388 billion more than revenues. Health and Social Services expenditures, which include spending for medical assistance, children and family services, the operation of mental health and developmentally disabled facilities and other related services, totaled \$12.951 billion in fiscal year 2010 accounting for 39.6% of total General Funds expenditures. Education encompassed the second largest portion (31.9%) of the General Funds budget with fiscal year 2010 spending of \$10.454 billion including \$8.224 billion for elementary and secondary education and \$2.230 billion for higher education. Transfers out of \$6.450 billion from the General Funds primarily supported local governments, debt service payments on bonds issued, and repayment for short-term borrowing. Spending for Public Protection and Justice of \$1.864 billion included funding for the operation of prisons, courts, and law enforcement. Other areas of spending included General Government (\$762 million) as well as \$253 million for such things as employment and economic development, environmental assistance, refunds, and transportation related items.



## How the Fiscal Year 2010 Lottery Dollar Was Spent

Total Illinois lottery expenditures of \$2.196 billion in fiscal year 2010 included \$1.313 billion (59.8%) for prizes, \$615 million (28.0%) in transfers to the Common School Fund for education, \$159 million (7.2%) paid out in agent and vendor commissions, \$72 million (3.3%) for the operation of the Illinois Lottery, \$33 million (1.5%) in transfers to the Capital Projects Fund, and \$4 million (.2%) in transfers for special tickets. The instant games and Pick 3 game paid out the largest dollar amount of prizes with \$793 million and \$156 million, Pick 4 (\$103 million), Little Lotto (\$59 million), Lotto (\$59 million), Millionaire Raffle (\$9 million), and Pick N Play (\$1 million). The two largest line items of operational expenses for the Illinois Lottery included advertising (\$23 million) and game development (\$9 million).

#### Lottery Expenditures



## For Tax Assistance

# ► Visit our web site for faster, easier service - 24 hours a day, 7 days a week.

- Learn about our electronic filing and payment options and get your IL-PIN
- Get the amount of any overpayment from Form 1099-G you must include on your federal return
- Check your estimated payments
- Check your refund status

Illinois

- Get information about a notice or a bill
- Get answers to frequently asked questions and use our filing tutorial
- Find a tax professional in your area
- Change your address

Walk-in —

• Get information about Illinois Use Tax and Illinois Cigarette Use Tax you may owe

#### Phone — Call 1 800 732-8866 or 217 782-3336

to speak with our staff ... Business hours: 8:00 a.m. to 5:00 p.m. Monday through Friday Extended telephone hours for 2010 filing season:
 April 11 - April 13, 2011 7:30 a.m. - 5:30 p.m.

		•		
April 14,	April 15	and April 18, 2011	7:30 a.m 6:00	) p.m.

• for automated tax assistance ... 24 hours a day, 7 days a week

The number for our TDD (telecommunications device for the deaf) is 1 800 544-5304.

Business hours for the Springfield office are 8:00 a.m. to 5:00 p.m. Monday through Friday.

**Springfield, IL** — Willard Ice Building — 1 800 732-8866 or 217 782-3336 101 West Jefferson Street — 62702

Business hours for the following are 8:30 a.m. to 5:00 p.m. Monday through Friday.

Chicago — James R. Thompson Center — 1 800 732-8866 100 West Randolph Street — Concourse Level — 60601

**Des Plaines** — Maine North Regional Building — 847 294-4200 9511 Harrison Street FA203 — 60016

*Marion* — 618 993-7650 2309 West Main Street — Suite 114 — 62959 *Fairview Heights* — 618 624-6773 15 Executive Drive — Suite 2 — 62208

**Rockford** — 815 987-5210 200 South Wyman Street — 61101

## For Forms, Instructions, and Publications

E	<ul> <li>Visit our web site at tax.illinois.gov.</li> <li>Call our 24-hour Forms Order Line at 1 800 356-6302. Our telephones are available seven days a week.</li> <li>Write to Illinois Department of Revenue, P.O. Box 19010, Springfield, Illinois 62794-9010.</li> <li>During the filing season, Illinois forms are available at most post offices and libraries and at any taxpayer assistance office.</li> </ul>
	Other Assistance
	For federal tax information — Call the IRS at 1 800 829-1040 or visit their web site at www.irs.gov.
	For other free tax help for low-income and senior taxpayers — Visit a free tax preparation assistance location. To locate a site near you, visit tax.illinois.gov, call us, or, if you live in Chicago, call 311.